

Major Road:QUADRA STMinor Road:INVERNESS RDMunicipality:District of Saanich

File Name: Quadra St and Inverness Rd - October 2023.xlsx

Location #: TIN000692 **Count ID:** 2023075

Date: October 12, 2023

Day-of-week: Thursday

Intersection Type: 4-leg
Signalized: Yes

Weather: Sunny, 16°

Vehicle Classification: Car, Trucks, Pedestrian, Bikes

Time of Day	Start	End	Duration
AM	07:30	09:30	02:00
MD	ı	-	ı
PM	14:00	18:00	04:00
Total	07:30	18:00	06:00

Notes

Comments

Thu Oct 12, 2023 Full Length (7:30 AM-9:30 AM, 2 PM-6 PM)

All Classes (Motorcycles, Lights, Single-Unit Trucks, Articulated Trucks, Buses, Pedestrians, Bicycles on Road, Bicycles on Crosswalk)

All Movements

ID: 1123811, Location: 48.451773, -123.360875, Site Code: TIN000692

McElhanney

Provided by: McElhanney Kamloops 710 Laval Crescent, Kamloops, BC, V2C5P3, CA

Time	Leg Direction	Inverne						Inverne						Quadra Northbo						Quadra Southb						
2013-0-1-2 2 3 MAM	-	_		R	H	Ann	Ped*	-		R	II A	\nn]	Ped*			R	ΙΙ	Ann	Ped*			R	II	Ann	Ped*	Int
Test And Methods	-	-						-																		
Browly Frow 12 1 20 0 43 5 0 1 0 0 1 4 12 98 0 0 10 14 4 12 98 0 0 10 14 4 12 98 0 0 10 14 4 12 98 10 0 10 14 4 12 98 10 0 10 14 4 12 98 10 10 10 10 10 10 10 1	-	_			_			-																		
Seconomy 10																				_						
8:15AM 5	 							_																		
8-20AM 18 0 10 0 28 0 10 0 28 0 2 0 0 0 0 2 1 10 75 0 0 85 0 0 0 9 6 0 10 10 28 28 38 38 38 38 38 38	<u> </u>																								_	
Bellevi	-	_						-																		
Hourly Total 36	-	-																		_						
900AM 5 0 0 0 15 3 1 0 0 0 1 2 5 69 0 0 74 0 0 66 4 0 70 3 160 915AM 4 0 8 0 12 4 0 1 0 0 1 0 0 1 0 0																				_						
915AM	+ <u> </u>	_						_												_					_	
Hosely Total 9 0 14 0 20 0 6 14 0 20 0 6 10 1 1 0 20 0 1 1 1 0 0 0 2 2 1 3 123 0 0 136 0 0 141 8 0 149 8 314 2 10 1 1 0 2 0 1 1 1 0 2 0 1 1 1 0 2 0 1 1 0 1 0											-														_	
2.00PM								_																		
2:15PM 6 6 0 7 0 13 8 0 0 0 0 0 0 0 0 4 2 117 0 0 0 119 0 0 0 76 2 0 78 15 210 2:30PM 9 0 11 0 20 7 0 2 4 8 0 0 0 0 0 0 0 0 0 0 1 16 0 19 10 0 0 0 0 0 0 0 0 0 0 0 0 0 0 0 0	 	_						_			-												-		_	
2.30PM 9 0 11 0 20 7 0 2 1 0 3 0 9 11 0 20 7 0 2 1 0 3 0 9 11 0 20 0 0 0 0 0 0 0	-	_						-																		
2-45PM 5	-	_																		_					-	
Hourly Total	-	-																		_						
3:00PM 5 0 12 0 17 4 0 0 0 0 0 0 0 0 0								_									_			_						
3:15PM 5 1 1 3 0 19 8 0 2 0 0 0 0 0 0 0 0 0 0 101 0 0 0 87 8 0 0 95 6 217 3:30PM 5 0 18 0 23 6 0 0 0 0 0 0 0 0 0 0 0 0 0 0 0 1 1 0 120 0 1 1 77 101 0 0 88 11 0 0 100 25 26 3:34PM 5 0 1 19 0 25 2 0 1 1 0 0 13 0 0 1 0 0 1 0 0 1 1 0 120 0 1 1 77 101 0 0 88 3 234 Hourly Total 20 2 2 6 2 0 8 4 20 0 3 3 0 0 0 3 0 1 1 1 3 1 0 120 0 0 1 1 77 101 0 0 88 10 0 99 0 2 2 2 2 4 2 4 3 942 4:00PM 8 1 22 0 31 12 2 0 31 12 2 0 0 1 1 0 3 3 3 11 131 1 0 1 140 1 1 0 1 0 1 0 1 0 1 0 1 0 1	+ <u> </u>				_			_			-												-			
3.33PM 5																										
3:45PM	-							-												_					_	
Hourly Trotal 20 2 62 0 84 20 0 31 12 2 0 0 11 0 3 0 11 31 449 3 0 483 1 1 3 328 41 0 372 43 942 430 944 430 94 1 1 88 10 0 99 43 276 431 944 430 944 430 944 1 1 1 88 10 0 99 43 5 276 431 944 430 944 430 944 94 1 9 9 9 7 0 103 5 278 43 944 94 94 94 94 94 94 94 94 94 94 94 94	-	-						-																		
4-90PM														_			_								\longrightarrow	
4:15PM 4:15PM 7 0 11 0 18 3 0 0 1 1 0 0 18 3 0 0 1 1 1 0 2 2 2 15 134 0 0 149 0 149 0 1 95 7 0 103 5 272 4:30PM 14 0 12 0 26 7 0 0 0 0 0 0 0 0 0 0 0 0 0 0 0 0 0 0	-	_						_																	_	
4:30PM 4:45PM 6 1 20 0 27 6 0 0 1 0 0 0 0 0 0 0 0 0 0 0 0 0 0 0 1 0								_																	_	
Hourly Total 35	-	_																							_	
Hourly Total 35		_																		-						
5:00PM 7 0 13 0 20 7 0 0 13 0 20 7 0 0 0 0 0 0 0 0 0 0 0 0 0 0 0 0					_																					
5:15PM 10 0 19 0 29 5 0 0 0 0 0 0 0 0 0 0 0 0 0 0 0 0 0 0	+ <u> </u>							_			-									_						
5:39PM 6 0 16 0 12 32 8 0 0 1 1 0 0 2 3 0 0 1 0 0 1 0 0 1 82 9 0 9 0 92 5 5 216 5:45PM 7 0 0 7 0 14 4 4 0 0 0 0 0 0 0 0 4 3 8 8 24 0 0 8 7 2 0 99 99 0 108 11 209 Hourly Total 30 0 55 0 85 24 0 0 1 1 0 0 2 14 35 408 0 0 87 2 0 0 99 99 0 108 11 209 Hourly Total 30 0 55 0 85 24 0 0 1 1 0 0 2 14 35 408 0 0 0 443 3 3 1 367 43 0 411 42 941 Hourly Total 3.4% 0.1% 6.2% 0'8 9.8% 0 0 0 1 2.2% 50.0% 27.3% 0'% 0 0 0 0 0 0 0 0 0 0 0 0 0 0 0 0 0	-	_																		_						
545PM Protection 1	-	_						-												_					_	
Hourly Total 30 0 55 0 85 24 0 1 1 0 0 0 1 1 0 0 2 14 35 408 0 0 443 3 1 367 43 0 411 42 941 Total Total 32 6 321 0 505 145 5 11 6 0 0 22 63 188 2241 9 0 0 2438 6 10 1986 199 0 2195 236 5160 ***Approach** Approach** 35.2% 1.2% 63.6% 0% 2 2.7% 50.0% 27.3% 0% 7.7% 91.9% 0.4% 0% 0.5% 90.5% 91.9% 0.5% 0.5% 0.5% 0.5% 0.5% 0.5% 0.5% 0.5	-	-																					_			
Total 178																										
% Approach 35.2% 1.2% 63.6% 0% - - 22.7% 50.0% 27.3% 0% - - 7.7% 91.9% 0.4% 0% - - 0.5% 90.5% 0.7% 0% - 0.2% 38.5% 38.9% 0% 42.5% - - - - - 0.2% 38.5% 38.9% 0% 42.5% 0 - - - - 0.2% 42.5% 0 - - - - 0.0% 42.5% 0 - - - 0.0% 0 - - 1.0% 0.0% 0 - 0.0% 0 - 0.0% 0 - 0.0% 0 0.0% 0 0.0% 0 0.0% 0 0.0% 0 0.0% 0 0.0% 0 0.0% 0 0.0% 0 0.0% 0 0.0% 0 0.0% 0 0.0% 0 0.0% 0 0.0% 0 0.0% 0 0.0% 0	Hourly Total	30	0	55	0	85	24	0	1	1	0	2	14	35	408	0	0	443	3	1	367	43	0	411	42	941
Motorcycles 0	Total	178				505	145	5	11	6	0	22	63	188	2241	9	0	2438	6	10	1986	199	0	2195	236	5160
Motorcycles 0 0 0 0 2 0 0 2 0 0 0 0 0 0 0 0 0 0 0	% Approach	35.2%	1.2%			-	-	22.7%	50.0%	27.3% 09	%	-	-	7.7% 9	91.9%	0.4% 0	%	-	-	0.5%	90.5%			-	-	-
% Motorcycles 0% 0% 0.6% 0.4% - 0% 0% 0% 0.5% 0.7% 0.7% 0.7% - 0% 0.6% 0.5% 0.5% 0.6% 0% 0.6% 0% 0.6% 0% 0.6% 0% 0.6% 0% 0.6% 0% 0.6% 0% 0.6% 0% 0.6% 0 22 - 183 2141 9 0 2333 - 10 1892 190 0 2092 - 4933 % Lights 96.1% 83.3% 96.6% 0% 96.2% - 100% 100% 100% 100% 100% 100% 100% 100% 100% 100% 0 0 0 23 - 10 95.6% Single-Unit Trucks 0% 0% 0.4% 0 0 0 0 0 0 0 0 0 0 0 0 0 0 0 0 <	% Total	3.4%	0.1%	6.2%	0%	9.8%	-	0.1%	0.2%	0.1% 09	% 0.4	4%	-	3.6%	43.4%	0.2% 0	% 4	7.2%	-	0.2%	38.5%	3.9% 0)% 4	12.5%	-	-
Lights 171 5 310 0 486 - 5 11 6 0 22 - 183 2141 9 0 2333 - 10 1892 190 0 2092 - 4933 - 486	Motorcycles	0	0	2	0	2	-	<u> </u>	0	0			-	1		0			-	0			_		-	30
Single-Unit Trucks 1	% Motorcycles	0%		0.6%	0%	0.4%	-	0%	0%	0% 09			-	0.5%	0.7%	0% 0	%	0.7%	-	0%	0.6%	0% 0)%		-	0.6%
Single-Unit Trucks 0 0 0 2 0 2 0 2 0 0 0 0 0 0 0 0 0 0 0	Lights	171	5	310	0	486	-	5	11	6	0	22	-	183	2141	9	0	2333	-	10	1892	190	0	2092	-	4933
% Single-Unit Trucks 0% 0% 0.6% 0% 0.4% - 0% 0% 0% 0% 0% 0% - 0.5% 1.0% 0% 0.9% - 0% 1.0% 2.5% 1.0% 0%		96.1%	83.3%	96.6%	0% 9	96.2%	-	100%	100%	100% 09	% 10	0%	-	97.3%	95.5%	100% 0	% 9	5.7%	-	100% !	95.3%	95.5% 0)% 9	95.3%	-	95.6%
Articulated Trucks	<u> </u>	0	0	2	0	2	-	0	0	0	0	0	-	1	22	0	0	23	-	0	20	5	0	25	-	50
% Articulated Trucks 0.6% 0% 0% 0.2% - 0%		0%				0.4%	-	-	0%				-						-	0%					-	1.0%
Buses 0.6% 0% 0.6% 0% 0.6% 0 0.6% 0 0 0 0 0 0 0 0 0 0 0 0 0 0 0 0 0 0 0	-	_					-						-						-						-	3
% Bises 0.6% 0% 0.6% <t< td=""><td>% Articulated Trucks</td><td>_</td><td></td><td></td><td></td><td></td><td>-</td><td></td><td></td><td></td><td></td><td></td><td>-</td><td></td><td></td><td></td><td></td><td></td><td>-</td><td></td><td></td><td></td><td></td><td></td><td>-</td><td>0.1%</td></t<>	% Articulated Trucks	_					-						-						-						-	0.1%
Bicycles on Road 2.8% 16.7% 1.6% 0% 12 - 0% 0% 0% 0% 0% 0% 0% 0 1.6% 0.4% 0.4% 0.5% 0.5% - 0% 0.5% 0.5% 0.5% 0.5% 0.5% 0.5% 0.5% 0	-	-					-						-						-	_					-	108
% Bicycles on Road 2.8% 16.7% 1.6% 0% 2.2% - 0% 0% 0% 0% 0% - 1.6% 0.4% 0% 0% 0 0.5% - 0% 0.5% 1.5% 0% 0.5% - 0.7% 0.7% Pedestrians - - - - 141 - - - - 63 - - - 5 - - - - 230 - 8 Pedestrians - - - 97.2% - - - - - 83.3% - - - - 97.5% - <t< td=""><td></td><td>-</td><td></td><td></td><td></td><td></td><td>-</td><td>-</td><td></td><td></td><td></td><td></td><td>-</td><td></td><td></td><td></td><td></td><td></td><td>-</td><td></td><td></td><td></td><td></td><td></td><td>-</td><td>2.1%</td></t<>		-					-	-					-						-						-	2.1%
Pedestrians - - - 141 - - - 63 - - - 5 - - - - 230 Wedestrians - </td <td></td> <td></td> <td></td> <td></td> <td></td> <td></td> <td>-</td> <td>0</td> <td>0</td> <td>0</td> <td></td> <td></td> <td>-</td> <td>3</td> <td></td> <td></td> <td></td> <td></td> <td>-</td> <td></td> <td></td> <td></td> <td></td> <td></td> <td>-</td> <td>36</td>							-	0	0	0			-	3					-						-	36
% Pedestrians - - - 97.2% - - - 100% - - - 83.3% - - - - 97.5% - Bicycles on Crosswalk -		2.8%	16.7%	1.6%	0%	2.2%	-	0%	0%	0% 09	% (0%	-	1.6%	0.4%	0% 0	%	0.5%	-	0%	0.5%	1.5% 0)%	0.5%	-	0.7%
Bicycles on Crosswalk 4 0 1 6	Pedestrians	-	-	-	_	-	141	-	-	-	-	-	63	-	-	-	-	-	5	-	-	-	-	-	230	
· ·	% Pedestrians	-	-	-	-	- (97.2%	-	-	-	-	- 1	00%	-	-	-	-	- 8	3.3%	-	-	-	-	- 9	7.5%	-
% Bicycles on Crosswalk 2.8% 0% 16.7% 2.5% -	Bicycles on Crosswalk	-	-	-	-	-	4	-	-	-	-	-	0	-	-	-	-	-	1	-	-	-	-	-	6	
	% Bicycles on Crosswalk	-		-	_	-	2.8%	-	-	-	_		0%	-	-	-	-	- 1	6.7%	-	-	-	-	-	2.5%	-

 $^{^*\}mbox{Pedestrians}$ and Bicycles on Crosswalk. L: Left, R: Right, T: Thru, U: U-Turn

Thu Oct 12, 2023

Full Length (7:30 AM-9:30 AM, 2 PM-6 PM) All Classes (Motorcycles, Lights, Single-Unit Trucks, Articulated Trucks, Buses, Pedestrians, Bicycles on Road, Bicycles on Crosswalk) All Movements

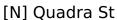
ID: 1123811, Location: 48.451773, -123.360875,

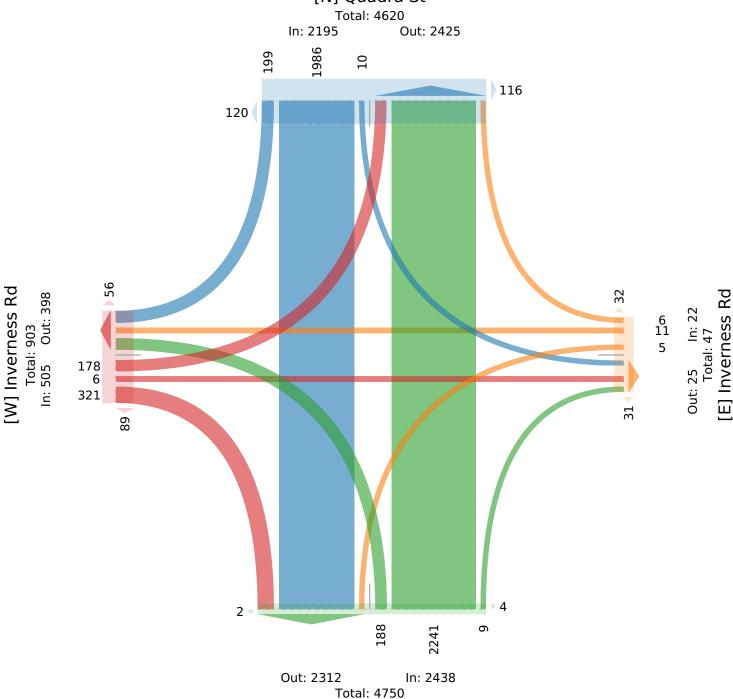
Site Code: TIN000692



McElhanney

Provided by: McElhanney Kamloops 710 Laval Crescent, Kamloops, BC, V2C5P3, CA





[S] Quadra St

Thu Oct 12, 2023 AM Peak (8:15 AM - 9:15 AM) All Classes (Motorcycles, Lights, Single-Unit Trucks, Articulated Trucks, Buses, Pedestrians, Bicycles on Road, Bicycles on Crosswalk) All Movements

McElhanney

Provided by: McElhanney Kamloops 710 Laval Crescent, Kamloops, BC, V2C5P3, CA

ID: 1123811, Location: 48.451773, -123.360875, Site

Code: TIN000692

Leg	Inverne	ss Rd					Invern	ess I	Rd				Quadra	St					Quadra	St					
Direction	Eastbou	ınd					Westb	ounc	i				Northbo	ound					Southb	ound					
Time	L	T	R	U	App	Ped*	L	T	R	U	App 1	Ped*	L	T	R	U	App P	ed*	L	T	R	U	App	Ped*	Int
2023-10-12 8:15AM	5	1	14	0	20	8	0	0	0	0	0	5	5	70	0	0	75	0	0	71	7	0	78	15	173
8:30AM	18	0	10	0	28	9	2	0	0	0	2	1	10	75	0	0	85	0	0	99	6	0	105	22	220
8:45AM	3	0	9	0	12	5	0	0	0	0	0	4	7	63	0	0	70	0	1	92	8	0	101	8	183
9:00AM	5	0	10	0	15	3	1	0	0	0	1	2	5	69	0	0	74	0	0	66	4	0	70	3	160
Total	31	1	43	0	75	25	3	0	0	0	3	12	27	277	0	0	304	0	1	328	25	0	354	48	736
% Approach	41.3%	1.3%	57.3%	0%	-	-	100%	0% ()%()%	-	-	8.9%	91.1% ()%()%	-	-	0.3%	92.7%	7.1% (0%	-	-	-
% Total	4.2%	0.1%	5.8%	0%	10.2%	-	0.4%	0% ()%()% (0.4%	-	3.7%	37.6% ()%()% 4	11.3%	-	0.1%	44.6%	3.4% (0% 4	18.1%	-	-
PHF	0.453	0.250	0.808	-	0.692	-	0.375	-	-	- ().375	-	0.675	0.920	-	-	0.891	-	0.250	0.821	0.821	-	0.831	-	0.834
Motorcycles	0	0	0	0	0	-	0	0	0	0	0	-	1	0	0	0	1	-	0	2	0	0	2	-	3
% Motorcycles	0%	0%	0%	0%	0%	-	0%	0% ()%()%	0%	-	3.7%	0% ()%()%	0.3%	-	0%	0.6%	0% (0%	0.6%	-	0.4%
Lights	29	1	41	0	71	-	3	0	0	0	3	-	25	265	0	0	290	-	1	310	22	0	333	-	697
% Lights	93.5%	100%	95.3%	0% 9	94.7%	-	100%	0% ()%()% 1	100%	-	92.6% !	95.7% ()%()% 9	5.4%	-	100% 9	94.5%	88.0% (0% 9	94.1%	-	94.7%
Single-Unit Trucks	0	0	0	0	0	-	0	0	0	0	0	-	1	2	0	0	3	-	0	3	1	0	4	-	7
% Single-Unit Trucks	0%	0%	0%	0%	0%	-	0%	0% ()%()%	0%	-	3.7%	0.7% ()%()%	1.0%	-	0%	0.9%	4.0% (0%	1.1%	-	1.0%
Articulated Trucks	0	0	0	0	0	-	0	0	0	0	0	-	0	0	0	0	0	-	0	0	0	0	0	-	0
% Articulated Trucks	0%	0%	0%	0%	0%	-	0%	0% ()%()%	0%	-	0%	0% ()%()%	0%	-	0%	0%	0% (0%	0%	-	0%
Buses	0	0	1	0	1	-	0	0	0	0	0	-	0	9	0	0	9	-	0	10	0	0	10	-	20
% Buses	0%	0%	2.3%	0%	1.3%	-	0%	0% ()%()%	0%	-	0%	3.2% ()%()%	3.0%	-	0%	3.0%	0% (0%	2.8%	-	2.7%
Bicycles on Road	2	0	1	0	3	-	0	0	0	0	0	-	0	1	0	0	1	-	0	3	2	0	5	-	9
% Bicycles on Road	6.5%	0%	2.3%	0%	4.0%	-	0%	0% ()%()%	0%	-	0%	0.4% ()%()%	0.3%	-	0%	0.9%	8.0% (0%	1.4%	-	1.2%
Pedestrians	-	-	-	-	-	25	-	-	-	-	-	12	-	-	-	-	-	0	-	-	-	-	-	46	
% Pedestrians	-	-	-	-	- 1	100%	-	-	-	-	- 1	.00%	-	-	-	-	-	-	-	-	-	-	- 9	5.8%	-
Bicycles on Crosswalk	-	-	-	-	-	0	-	-	-	-	-	0	-	-	-	-	-	0	-	-	-	-	-	2	
% Bicycles on Crosswalk	-	-	-	-	-	0%	-	-	-	-	-	0%	-	-	-	-	-	-	-	-	-	-	-	4.2%	-

^{*}Pedestrians and Bicycles on Crosswalk. L: Left, R: Right, T: Thru, U: U-Turn

Thu Oct 12, 2023 AM Peak (8:15 AM - 9:15 AM) All Classes (Motorcycles, Lights, Single-Unit Trucks, Articulated Trucks, Buses, Pedestrians, Bicycles on Road, Bicycles on Crosswalk) All Movements

ID: 1123811, Location: 48.451773, -123.360875,

Site Code: TIN000692

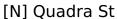
[W] Inverness Rd

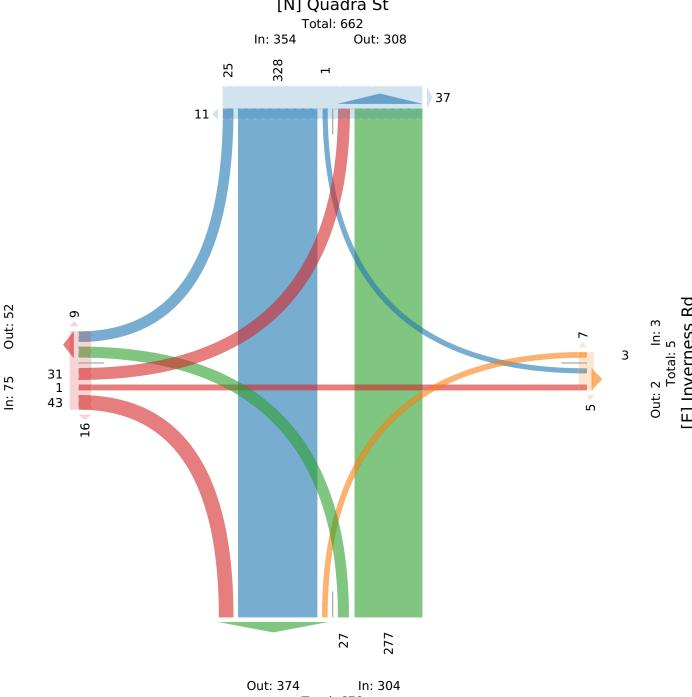
Total: 127



McElhanney

Provided by: McElhanney Kamloops 710 Laval Crescent, Kamloops, BC, V2C5P3, CA





Total: 678 [S] Quadra St

Thu Oct 12, 2023 PM Peak (4 PM - 5 PM) - Overall Peak Hour All Classes (Motorcycles, Lights, Single-Unit Trucks, Articulated Trucks, Buses, Pedestrians, Bicycles on Road, Bicycles on Crosswalk)

All Movements

ID: 1123811, Location: 48.451773, -123.360875, Site Code:

TIN000692



McElhanney

Provided by: McElhanney Kamloops 710 Laval Crescent, Kamloops, BC, V2C5P3, CA

Leg	Inverne	ss Rd					Inverne	ss Rd					Quadra	St					Quadra	St					
Direction	Eastbou	ınd					Westbo	ound					Northb	ound					Southb	ound					
Time	L	T	R	U	App	Ped*	L	T	R	U	App	Ped*	L	T	R	U	App	Ped*	L	T	R	U	App	Ped*	Int
2023-10-12 4:00PM	8	1	22	0	31	12	2	0	1	0	3	3	11	131	1	0	143	1	1	88	10	0	99	8	276
4:15PM	7	0	11	0	18	3	0	1	1	0	2	2	15	134	0	0	149	0	1	95	7	0	103	5	272
4:30PM	14	0	12	0	26	7	0	0	0	0	0	2	10	126	0	0	136	0	2	97	8	0	107	5	269
4:45PM	6	1	20	0	27	6	0	1	0	0	1	5	9	110	1	0	120	0	0	77	10	0	87	7	235
Total	35	2	65	0	102	28	2	2	2	0	6	12	45	501	2	0	548	1	4	357	35	0	396	25	1052
% Approach	34.3%	2.0%	63.7%	0%	-	-	33.3%	33.3%	33.3% ()%	-	-	8.2%	91.4%	0.4% ()%	-	-	1.0%	90.2%	8.8%	0%	-	-	_
% Total	3.3%	0.2%	6.2%	0%	9.7%	-	0.2%	0.2%	0.2% ()%	0.6%	-	4.3%	47.6%	0.2% ()% 5	2.1%	-	0.4%	33.9%	3.3% (0%:	37.6%	-	-
PHF	0.625	0.250	0.750	-	0.825	-	0.250	0.500	0.500	- (0.500	-	0.786	0.938	0.500	-	0.927	-	0.500	0.915	0.850	-	0.918	-	0.948
Motorcycles	0	0	2	0	2	-	0	0	0	0	0	-	0	4	0	0	4	-	0	1	0	0	1	-	7
% Motorcycles	0%	0%	3.1%	0%	2.0%	-	0%	0%	0% ()%	0%	-	0%	0.8%	0% ()%	0.7%	-	0%	0.3%	0% (0%	0.3%	-	0.7%
Lights	35	1	61	0	97	-	2	2	2	0	6	-	44	485	2	0	531	-	4	346	34	0	384	-	1018
% Lights	100%	50.0%	93.8%	0% 9	95.1%	-	100%	100%	100% ()% :	100%	-	97.8%	96.8%	100% ()% 9	6.9%	-	100%	96.9%	97.1% (0% 9	97.0%	-	96.8%
Single-Unit Trucks	0	0	0	0	0	-	0	0	0	0	0	-	0	3	0	0	3	-	0	1	0	0	1	-	4
% Single-Unit Trucks	0%	0%	0%	0%	0%	-	0%	0%	0% ()%	0%	-	0%	0.6%	0% ()%	0.5%	-	0%	0.3%	0% (0%	0.3%	-	0.4%
Articulated Trucks	0	0	0	0	0	-	0	0	0	0	0	-	0	0	0	0	0	-	0	0	0	0	0	-	0
% Articulated Trucks	0%	0%	0%	0%	0%	-	0%	0%	0% ()%	0%	-	0%	0%	0% ()%	0%	-	0%	0%	0% (0%	0%	-	0%
Buses	0	0	0	0	0	-	0	0	0	0	0	-	0	7	0	0	7	-	0	7	0	0	7	-	14
% Buses	0%	0%	0%	0%	0%	-	0%	0%	0% ()%	0%	-	0%	1.4%	0% ()%	1.3%	-	0%	2.0%	0% (0%	1.8%	-	1.3%
Bicycles on Road	0	1	2	0	3	-	0	0	0	0	0	-	1	2	0	0	3	-	0	2	1	0	3	-	9
% Bicycles on Road	0%	50.0%	3.1%	0%	2.9%	-	0%	0%	0% ()%	0%	-	2.2%	0.4%	0% ()%	0.5%	-	0%	0.6%	2.9% (0%	0.8%	-	0.9%
Pedestrians	-	-	-	-	-	27	-	-	-	-	-	12	-	-	-	-	-	1	-	-	-	-	-	22	
% Pedestrians	-	-	-	-	-	96.4%	-	-	-	-	-	100%	-	-	-	-	-	100%	-	-	-	-	- 8	88.0%	
Bicycles on Crosswalk	-	-	-	-	-	1	-	-	-	-	-	0	-	-	-	-	-	0	-	-	-	-	-	3	
% Bicycles on Crosswalk	-	-	-	-	-	3.6%	-	-	-	-	-	0%	-	-	-	-	-	0%	-	-	-	-	- 1	2.0%	_

^{*}Pedestrians and Bicycles on Crosswalk. L: Left, R: Right, T: Thru, U: U-Turn

Thu Oct 12, 2023

PM Peak (4 PM - 5 PM) - Overall Peak Hour All Classes (Motorcycles, Lights, Single-Unit Trucks, Articulated Trucks, Buses, Pedestrians, Bicycles on Road, Bicycles on Crosswalk) All Movements

ID: 1123811, Location: 48.451773, -123.360875,

Site Code: TIN000692

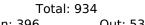
[W] Inverness Rd

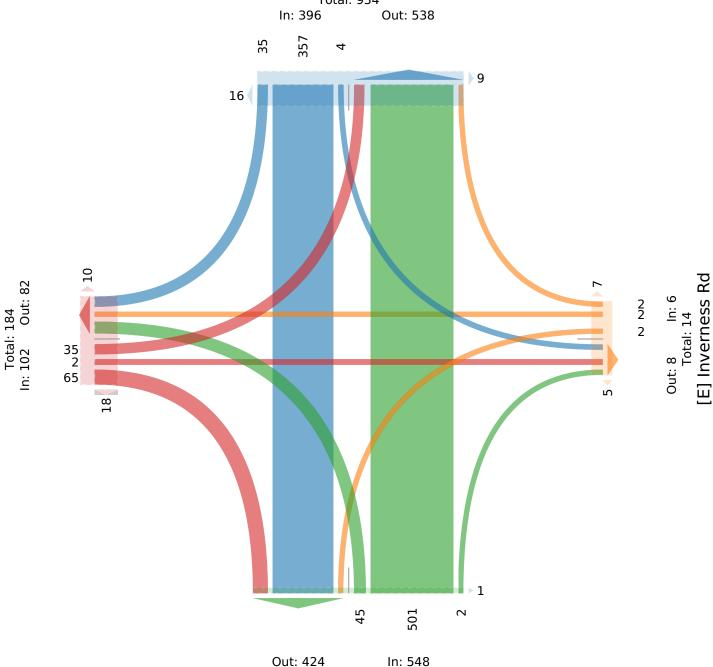


McElhanney

Provided by: McElhanney Kamloops 710 Laval Crescent, Kamloops, BC, V2C5P3, CA

[N] Quadra St





Total: 972 [S] Quadra St